



# **MP-880C**

### **General Features**

- Engine (CCEC Cummins KTA38-G2B), Radiator
   40°C max, belt driven fans, with safety guard
- 24V charge alternator
- Alternator (Stamford, Leroy Somer & Mecc Alte for option), single bearing alternator IP23, insulation class H/H
- Skid and vibration isolators
- Dry type air filter, fuel filter, oil filter
- Main line circuit breaker
- Permanent Magnet Generator (PMG)
- Standard control panel
- Four 12V batteries, rack and cable
- Ripple flex exhaust pipe, exhaust siphon, flange, industrial muffler

### PHOTO FOR REFERENCE ONLY



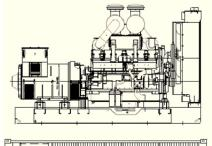
### **Technical Data**

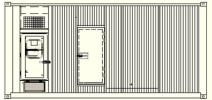
Output Frequency	50 Hz
Rated Speed	1500RPM


Prime Power 800KVA/640KW Standby Power 880KVA/704KW

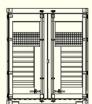
Rated Voltage 400/230V











## **Dimension and Weight**

Genset Type	Open Frame	Soundproof
		ISO 20ft GP
Length(L) (mm)	4300	6058
Width(W) (mm)	2060	2438
Height(H) (mm)	2445	2591
Gross Weight (kg)	7100	12050





# **MP-880C**

## **Engine Specification**

Manufacturer / Model: CCEC Cummins KTA38-G2B, 4-cycle Air Intake System: Turbo, Air/Water Cooling Fuel System: PT type fuel pump, EFC Cylinder Arrangement: 12 in V Displacement: 38L Bore and Stroke: 159\*159 (mm) 14.5:1 Compression Ratio: Rated RPM: 1500rpm 790KW Max. Standby Power at Rated RPM: Governor Type: Electronic Intake Air Flow: 920L/s **Exhaust Gas Flow:** 2634L/s Exhaust Temperature: 552℃ Max Back Pressure: 10kPa Max Intake Restriction: 6.23kPa 135.1L Total Oil Capacity: Oil Consumption: ≤4g/kwh Coolant Capacity - Engine Only: 123.8L Thermostat: 82-93℃ Max Water Temperature: 104℃

## **Alternator Specification**

Manufacturer / Model: STAMFORD S6L1D-C4

Number of Phase: 3

Connecting Type: 3 Phase and 4 Wires, "Y" type connecting

Number of Bearing: 1

Protection Grade: IP23

Exciter Type: Brushless, self-exciting

Insulation Class, Temperature Rise: H/H
TIF: <50

THF: <2%

Voltage Regulation, Steady State:  $\leq \pm 1\%$ 

Alternator Capacity: 810KVA

Alternator Efficiencies: 94.4%

Air Cooling Flow: 1.46m<sup>3</sup>/s



# **MP-880C**

## **Control System**

#### Standard Deepsea DSE6020 Auto Mains Failure Control Panel

- Manual or Auto Start Module for single genset applications.
   Designed to work with electronic and non-electronic engines,
   providing advanced engine monitoring and protection features.
- Includes a back-lit icon LCD display which shows the status of the engine at all times. Monitors engine speed, frequency, voltage and run hours and also displays the warning and shutdown status.
- Includes extensive outputs and inputs making this product ideal for a wide variety of applications. It can either be programmed using the front panel or by using DSE PC software.



#### **Optional Deepsea DSE7320 Auto Mains Failure Control Panel**

- Auto Mains (Utility) Failure Control Module suitable for a wide variety of single genset applications.
- Displays warnings, shutdown and engine status info on the back-lit LCD screen, illuminated LEDs, remote PC. Monitors the mains (utility) supply. Includes USB, RS232 and RS485 ports for system expansion.
- Compatible with electronic and non-electronic engines and offer flexible inputs, outputs and engine protections to meet extensive industry requirements.
- Includes enhanced event and performance monitoring, remote communications to reduce engine wear. It can either be programmed using the front panel or by using DSE PC software.



### **Optional Deepsea DSE8610 Auto Paralleling Control Panel**

- Synchronizing Auto Start Control Module for multi-genset load share system, designed to synchronize up to 32 gensets including electronic and non-electronic engines.
- Monitors the genset and indicates operational status and fault conditions, automatically starting or stopping the engine on load demand or fault condition.
- System alarms are annunciated on the LCD screen, illuminated LED and audible sounder.
- Records 250 events log for maintenance. Extensive monitoring, metering and protection features are included as well as comprehensive communication and system expansion options.
- Using DSE PC Software allows alteration of the operational sequences, timers, alarms with all communication ports active.







# **MP-880C**

#### **Options**

#### **Engine**

- Water Jacket Preheater
- Water Separator
- Oil Pump
- Oil Preheater
- Battery Charger

#### **Alternator**

- Anti Condensation Heater
- Winding Temp Sensor

### **Fuel System**

- Daily Fuel Tank
- External Fuel Tank
- Auto Fuel Filling System
- Fuel Level Sensor

#### **Control System**

- Auto Remote Control Panel
- AMF Function Control Panel
- Auto Paralleling Control Panel
- Auto Transfer Switch (ATS)
- ABB breaker

### **Available Voltages**

- 440/254V
- 415/240V
- 380/220V

### **Reference Standards**

Generator Set: ISO 8528, CE

Engine: ISO 3046, BS 5514, DIN 6271

Alternator: BS EN 60034, IEC34, BS5000, NEMA MG1-32, VDE 0530, CSA C22.2-100, AS1359

#### Warranty

Mega Power provides a full line of brand new and high quality products. Each and every unit is strictly factory tested.

Warranty is according to our standard conditions: A. 15 months, counted on the day Mega sold to the first buyer; B. One year after installation; C. 1000 running hours (accumulated); subject to the earlier one. Service and spare parts are available from Mega Power or distributors in your location.