



MP-488D-60

General Features

- Engine (DOOSAN P158LE), Radiator 40^oC max, belt driven fans, with safety guard
- 24V charge alternator
- Alternator (Stamford, Leroy Somer&Mecc Alte for option), single bearing alternator IP23, insulation class H/H
- Skid and vibration isolators
- Dry type air filter, fuel filter, oil filter
- Main line circuit breaker
- Standard control panel
- Two12V batteries, rack and cable
- Ripple flex exhaust pipe, exhaust siphon, flange, industrial muffler

PHOTO FOR REFERENCE ONLY



Technical Data

Output Frequency 60 Hz Rated Speed 1800RPM

Prime Power 444KVA/355KW
Standby Power 488KVA/390KW

Rated Voltage 440/254V

Phase 3
Power Factor 0.8
Fuel Consumption 100% Load 102.5L/Hr

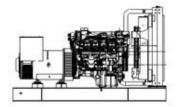
Fuel Consumption 75% Load 74.7L/Hr


Fuel Consumption 50% Load 50.6L/Hr

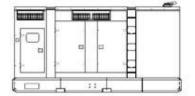
Operation Altitude ≤1000m

Ambient Temperature ≤40°C











Dimension and Weight

| Open Frame | Soundproof |
|------------|----------------------|
| 3000 | 4250 |
| 1450 | 1480 |
| 1950 | 2400 |
| 2850 | 3600 |
| | 3000 1450 1950 |





MP-488D-60

Engine Specification

Manufacturer / Model: DOOSAN P158LE, 4-cycle

Air Intake System: Turbo, Air/Air cooling

Fuel System: BOSCH P type fuel pump

8 in V Cylinder Arrangement:

Displacement: 14.618L

Bore and Stroke: 128*142 (mm)

Compression Ratio: 15:1

Rated RPM: 1800rpm

443KW Max. Standby Power at Rated RPM:

Governor Type: Electronic

91.3m³/min **Exhaust Gas Flow:**

Exhaust Temperature: 606℃

Max Back Pressure: 6kPa 6.35kPa

31.1m³/min Intake Air Flow:

1000m³/min Cooling Fan Air Flow:

Total Oil Capacity: 30L

Oil Consumption: ≤0.5% Fuel Consumption

88.5L **Total Coolant Capacity:** Max Water Temperature: 103℃

Alternator Specification

Max Intake Restriction:

Manufacturer / Model: STAMFORD S4L1D-F4

Number of Phase:

3 Phase and 4 Wires, "Y" type connecting Connecting Type:

Number of Bearing: 1

Protection Grade: IP23

Exciter Type: Brushless, self-exciting

Insulation Class, Temperature Rise: H/H

Telephone Interference Factor (TIF): < 50

THF: <2%

Voltage Regulation, Steady State: ≤±1%

Alternator Capacity: 500KVA

Alternator Efficiencies: 94.5%

0.92m³/s Air Cooling Flow:





MP-488D-60

Control System

Standard Deepsea DSE6020 Auto Control Panel

- Manual or Auto Start Module for single genset applications.
 Designed to work with electronic and non-electronic engines, providing advanced engine monitoring and protection features.
- Includes a back-lit icon LCD display which shows the status of the engine at all times. Monitors engine speed, frequency, voltage and run hours and also displays the warning and shutdown status.
- Includes extensive outputs and inputs making this product ideal for a wide variety of applications. It can either be programmed using the front panel or by using DSE PC software.



Optional Deepsea DSE7320 Auto Mains Failure Control Panel

- Auto Mains (Utility) Failure Control Module suitable for a wide variety of single genset applications.
- Displays warnings, shutdown and engine status info on the back-lit LCD screen, illuminated LEDs, remote PC. Monitors the mains (utility) supply. Includes USB, RS232 and RS485 ports for system expansion.
- Compatible with electronic and non-electronic engines and offer flexible inputs, outputs and engine protections to meet extensive industry requirements.
- Includes enhanced event and performance monitoring, remote communications to reduceengine wear. It can either be programmed using the front panel or by using DSE PC software.



Optional Deepsea DSE8610 Auto Paralleling Control Panel

- Synchronizing Auto Start Control Module for multi-genset loadshare system, designed to synchronize up to 32 gensets including electronic andnon-electronic engines.
- Monitors the genset and indicates operational status and fault conditions, automatically starting or stopping the engine on load demand or fault condition.
- System alarms are annunciated on the LCD screen, illuminated LED and audible sounder.
- Records 250 events logfor maintenance. Extensive monitoring, metering and protection features are included as well as comprehensive communication and system expansion options.
- Using DSE PC Software allows alteration of the operational sequences, timers, alarms with all communication ports active.







MP-488D-60

Options

Engine

- Water Jacket Preheater
- Water Separator
- Oil Pump
- Oil Preheater
- Battery Charger

Alternator

- Anti Condensation Heater
- Permanent Magnet Generator
- Winding Temp Sensor

Fuel System

- Daily Fuel Tank
- External Fuel Tank
- Auto Fuel Filling System
- Fuel Level Sensor

Enclosure

- Rainproof Type
- Soundproof Rental Type
- Mobile Type

Control System

- Auto Remote Control Panel
- AMF Function Control Panel
- Auto Paralleling Control Panel
- Auto Transfer Switch (ATS)
- ABB breaker

Available Voltages

- 440/254V
- 415/240V
- 380/220V

Reference Standards

Generator Set: ISO 8528, CE

Engine: ISO 3046, BS 5514, DIN 6271

Alternator: BS EN 60034, IEC34, BS5000, NEMA MG1-32, VDE 0530, CSA C22.2-100, AS1359

Warranty

Mega Power provides a full line of brand new and high quality products. Each and every unit is strictly factory tested.

Warranty is according to our standard conditions: A. 15 months, counted on the day Mega sold to the first buyer; B. One year after installation; C. 1000 running hours (accumulated); subject to the earlier one. Service and spare parts are available from Mega Power or distributors in your location.