



# **MP-880M**

### **General Features**

- Engine (MTU 12V2000G65), Radiator 40<sup>O</sup>C max, belt driven fans, with safety guard
- 24V charge alternator
- Alternator (Stamford, Leroy Somer&Mecc Alte for option), single bearing alternator IP23, insulation class H/H
- Skid and vibration isolators
- Dry type air filter, fuel filter, oil filter
- Main line circuit breaker
- Standard control panel
- Four 12V batteries, rack and cable
- Ripple flex exhaust pipe, exhaust siphon, flange, industrial muffler

### PHOTO FOR REFERENCE ONLY



### **Technical Data**

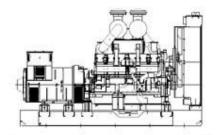
Output Frequency 50 Hz
Rated Speed 1500RPM
Prime Power 800KVA/880KW
Standby Power 880KVA/704KW

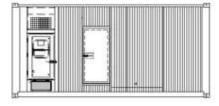
Rated Voltage 400/230V Phase 3


Power Factor 0.8

Fuel Consumption 100% Load 202 g/Kwh
Fuel Consumption 75% Load 203 g/Kwh
Fuel Consumption 50% Load 210 g/Kwh
Operation Altitude ≤1000m
Ambient Temperature ≤40℃











## **Dimension and Weight**

Genset Type	Open Frame	Soundproof
		Containerized
Length(L) (mm)	4050	ISO 20ft GP
Width(W) (mm)	1600	ISO 20ft GP
Height(H) (mm)	2080	ISO 20ft GP
Gross Weight (kg)	7000	11000





## **MP-880M**

## **Engine Specification**

Manufacturer / Model: MTU 12V2000G65

Air Intake System: Turbo, Air/Air Cooling

Fuel System: Electronic Fuel Injection System

Cylinder Arrangement: 12 in V

Displacement: 23.88L

Bore and Stroke: 130\*150 (mm)
Compression Ratio: 16:1

Rated RPM: 1500rpm

Max. Standby Power at Rated RPM: 765KW without fan

Governor Type:

Exhaust Gas Flow:

Exhaust Temperature:

Max Back Pressure:

ADEC

150m³/min

565℃

8.5kPa

Max Intake Restriction: 5kPa
Burning Capacity: 54m³/min

Air Flow: 1014m³/min Total Oil Capacity: 77L

Oil Consumption: 0.5% Fuel Consumption

Total Coolant Capacity: 164L Max Water Temperature:  $102^{\circ}$ 

### **Alternator Specification**

Manufacturer / Model: STAMFORD S6L1D-C4

Number of Phase: 3

Connecting Type: 3 Phase and 4 Wires, "Y" type connecting

Number of Bearing: 1

Protection Grade: IP23

Exciter Type: Brushless, self-exciting

Insulation Class, Temperature Rise: H/H
Telephone Interference Factor (TIF): <50

THF: <2%

~~~

Alternator Capacity: 810KVA

Alternator Efficiencies: 94.7%

Air Cooling Flow: 1.295m<sup>3</sup>/s

Voltage Regulation, Steady State:

≤±1%





## **MP-880M**

### **Control System**

#### Standard Deepsea DSE7320 Auto Mains Failure Control Panel

- Auto Mains (Utility) Failure Control Module suitable for a wide variety of single genset applications.
- Displays warnings, shutdown and engine status info on the back-lit LCD screen, illuminated LEDs, remote PC. Monitors the mains (utility) supply. Includes USB, RS232 and RS485 ports for system expansion.
- Compatible with electronic and non-electronic engines and offer flexible inputs, outputs and engine protections to meet extensive industry requirements.
- Includes enhanced event and performance monitoring, remote communications to reduce engine wear. It can either be programmed using the front panel or by using DSE PC software.



#### **Optional Deepsea DSE8610 Auto Paralleling Control Panel**

- Synchronizing Auto Start Control Module for multi-genset load share system, designed to synchronize up to 32 gensets including electronic and non-electronic engines.
- Monitors the genset and indicates operational status and fault conditions, automatically starting or stopping the engine on load demand or fault condition.
- System alarms are annunciated on the LCD screen, illuminated LED and audible sounder.
- Records 250 events log for maintenance. Extensive monitoring, metering and protection features are included as well as comprehensive communication and system expansion options.
- Using DSE PC Software allows alteration of the operational sequences, timers, alarms with all communication ports active.







# **MP-880M**

#### **Options**

#### **Engine**

- Water Jacket Preheater
- Water Separator
- Oil Pump
- Oil Preheater
- Battery Charger

#### **Alternator**

- Anti Condensation Heater
- Permanent Magnet Generator
- Winding Temp Sensor

#### **Fuel System**

- Daily Fuel Tank
- External Fuel Tank
- Auto Fuel Filling System
- Fuel Level Sensor

#### **Enclosure**

- Rainproof Type
- Soundproof Rental Type
- Mobile Type

#### **Control System**

- Auto Remote Control Panel
- AMF Function Control Panel
- Auto Paralleling Control Panel
- Auto Transfer Switch (ATS)
- ABB breaker

### **Available Voltages**

- 440/254V
- 415/240V
- 380/220V

#### **Reference Standards**

Generator Set: ISO 8528, CE

Engine: ISO 3046, BS 5514, DIN 6271

Alternator: BS EN 60034, IEC34, BS5000, NEMA MG1-32, VDE 0530, CSA C22.2-100, AS1359

#### Warranty

Mega Power provides a full line of brand new and high quality products. Each and every unit is strictly factory tested.

Warranty is according to our standard conditions: A. 15 months, counted on the day Mega sold to the first buyer; B. One year after installation; C. 1000 running hours (accumulated); subject to the earlier one. Service and spare parts are available from Mega Power or distributors in your location.