# SME

# **MP-825SM**

# **General Features**

- Engine (SME S6R2-PTAA-C), Radiator 40<sup>o</sup>C max, belt driven fans, with safety guard
- 24V charge alternator
- Alternator (Stamford, Leroy Somer & Mecc Alte for option), single bearing alternator IP23, insulation class H/H
- Skid and vibration isolators
- Dry type air filter, fuel filter, oil filter
- Main line circuit breaker
- Standard control panel
- Two12V batteries, rack and cable
- Ripple flex exhaust pipe, exhaust siphon, flange, industrial muffler

### PHOTO FOR REFERENCE ONLY



### **Technical Data**

Output Frequency 50 Hz Rated Speed 1500RPM

Prime Power 600KW/750KVA Standby Power 660KW/825KVA Rated Voltage 400/230V

Rated Voltage 400/2 Phase 3

Power Factor 0.8

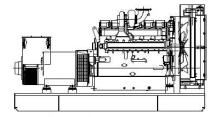
Fuel Consumption 100% Load 158L/Hr

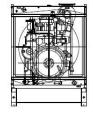
Fuel Consumption 75% Load NA

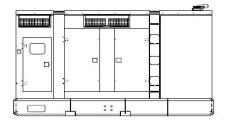
Fuel Consumption 50% Load NA

Operation Altitude  $\leq$ 1000m Ambient Temperature  $\leq$ 40°C











# Dimension and Weight

Open Frame	Soundproof
4050	5900
1620	2000
2050	2600
7300	8500
	4050 1620 2050



# **Diesel Generating Set**



# **MP-825SM**

# **Engine Specification**

Manufacturer / Model: SME S6R2-PTAA-C, 4-cycle
Air Intake System: Turbocharged, Water/Air Cooling

Fuel System: MITSUBISHI PS6

Cylinder Arrangement: 6 in line
Displacement: 29.96L
Bore and Stroke: 170\*220 (mm)

Compression Ratio: 14.1:1
Rated RPM: 1500rpm

Max. Standby Power at Rated RPM: 710KW

Governor Type: Electronic Exhaust Gas Flow: 159m³/min

Exhaust Temperature: 520℃
Max Back Pressure: 5.8kPa

Max Intake Restriction: 6.1kPa

Burning Capacity: 60m³/min
Air Flow: 726m³/min

Total Oil Capacity: 94L
Oil Consumption: ≤4g/kwh

Total Coolant Capacity: 258L

Thermostat: 71-85°C

Max Water Temperature: 98℃

# **Alternator Specification**

Manufacturer / Model: STAMFORD S5L1D-H4

Number of Phase:

Connecting Type: 3 Phase and 4 Wires, "Y" type connecting

Number of Bearing: 1
Protection Grade: IP23

Exciter Type: Brushless, self-exciting

Insulation Class, Temperature Rise: H/H
Telephone Influence Factor (TIF): <50
THF: <2%

Voltage Regulation, Steady State:  $\leq \pm 1\%$ 

Alternator Capacity: 825KVA
Alternator Efficiencies: 94.2%

Air Cooling Flow: 1.25m<sup>3</sup>/s



# **MP-825SM**

# **Control System**

### Standard Deepsea DSE6020 Auto Control Panel

- Manual or Auto Start Module for single genset applications. Designed to work with electronic and non-electronic engines, providing advanced engine monitoring and protection features.
- Includes a back-lit icon LCD display which shows the status of the engine at all times. Monitors engine speed, frequency, voltage and run hours and also displays the warning and shutdown status.
- Includes extensive outputs and inputs making this product ideal for a wide variety of applications. It can either be programmed using the front panel or by using DSE PC software.



### **Optional Deepsea DSE7320 Auto Mains Failure Control Panel**

- Auto Mains (Utility) Failure Control Module suitable for a wide variety of single genset applications.
- Displays warnings, shutdown and engine status info on the back-lit LCD screen, illuminated LEDs, remote PC. Monitors the mains (utility) supply. Includes USB, RS232 and RS485 ports for system expansion.
- Compatible with electronic and non-electronic engines and offer flexible inputs, outputs and engine protections to meet extensive industry requirements.
- Includes enhanced event and performance monitoring, remote communications to reduce engine wear. It can either be programmed using the front panel or by using DSE PC software.

## **Optional Deepsea DSE8610 Auto Paralleling Control Panel**

- Synchronizing Auto Start Control Module for multi-genset load share system, designed to synchronize up to 32 gensets including electronic and non-electronic engines.
- Monitors the genset and indicates operational status and fault conditions, automatically starting or stopping the engine on load demand or fault condition.
- System alarms are annunciated on the LCD screen, illuminated LED and audible sounder.
- Records 250 events log for maintenance. Extensive monitoring, metering and protection features are included as well as comprehensive communication and system expansion options.
- Using DSE PC Software allows alteration of the operational sequences, timers, alarms with all communication ports active.





# **Diesel Generating Set**



# **MP-825SM**

## **Options**

### **Engine**

- Water Jacket Preheater
- Water Separator
- Oil Pump
- Oil Preheater
- Battery Charger

### **Alternator**

- Anti Condensation Heater
- Permanent Magnet Generator
- Winding Temp Sensor

# **Fuel System**

- Daily Fuel Tank
- External Fuel Tank
- Auto Fuel Filling System
- Fuel Level Sensor

### **Enclosure**

- Rainproof Type
- Soundproof Rental Type
- Mobile Type

# **Control System**

- Auto Remote Control Panel
- AMF Function Control Panel
- Auto Paralleling Control Panel
- Auto Transfer Switch (ATS)
- ABB breaker

### **Available Voltages**

- 440/254V
- 415/240V
- 380/220V

### **Reference Standards**

Generator Set: ISO 8528, CE

Engine: ISO 3046, BS 5514, DIN 6271

Alternator: BS EN 60034, IEC34, BS5000, NEMA MG1-32, VDE 0530, CSA C22.2-100, AS1359

### Warranty

Mega Power provides a full line of brand new and high quality products. Each and every unit is strictly factory tested.

Warranty is according to our standard conditions: A. 15 months, counted on the day Mega sold to the first buyer; B. One year after installation; C. 1000 running hours (accumulated); subject to the earlier one. Service and spare parts are available from Mega Power or distributors in your location.